

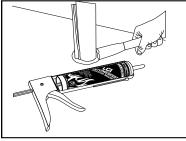
## SERIES LCI INTUMESCENT SEALANT

### **APPLICATIONS**

SpecSeal® LCI Sealant has a broad application base designed to seal a wide variety of common penetrations in light commercial and grouped residential construction. Penetrant types include insulated and non-insulated metallic pipes and tubes, non-metallic pipes and tubes, and common electrical service and power distribution, telephone, data, and TV cabling. This product is also used in conjunction with other SpecSeal® Products such as SpecSeal® Firestop Collars and Wrap Strips to protect larger plastic pipes.

See Table A for a summary application list.





## PHYSICAL PROPERTIES

_					
Properties	Series LCI				
Color	Red				
Odor	Mild Latex				
Density	9.0 lb/gal (1.08 kg/L)				
pН	9.0				
In Service Temperature	≤ 185°F (85°C)				
Flame Spread	0*				
Smoke Developed	5*				
STC Rating (ASTM E90/ASTM C919)	62				
VOC Content (EPA Method 24/ASTM D3960)	0.29 lbs/gal (35.0 g/L)				
Shelf Life	2 yrs				
Volume Expansion	10X Free Expansion				
Storage Temp.	40°F (4°C) - 95°F (35°C)				
* Tested to ASTM E84 (UL723) at 14% surface coverage (modified test for sealants and caulks)					

### PRODUCT DESCRIPTION

SpecSeal® LCI Sealant is a versatile and economical intumescent product intended for firestopping a wide array of applications in small commercial or grouped residential construction and other structures with similar applications. SpecSeal® LCI Sealant is available in a single grade that has excellent caulking properties as well as high build properties on vertical or overhead surfaces. This single grade may be caulked (standard cartridge or bulk loaded), knifed or troweled. In addition, SpecSeal® LCI Sealant does not contain PCB's or asbestos.

SpecSeal® LCI Sealant is storage stable (when stored according to the manufacturer's recommendations), and will not separate or shrink when dried. SpecSeal® Series LCI Sealant will adhere to all common construction and penetrant materials and contains no solvents that might adversely effect plastic pipes or cable jackets.

#### **FEATURES**

- Economical: High performance without the high price!
- · Highly Intumescent: Expands up to 8 times.
- Excellent Smoke Seal
- · Water Resistant: Will not re-emulsify when dry.
- · Water-Based for easy installation, cleanup, and disposal.
- · Acoustically Tested: Reduces noise transmission
- · Safe...Low VOC's, No Solvents, Non-Halogenated
- Paintable

### **PERFORMANCE**

SpecSeal® LCI Sealant is the basis for systems that meet the exacting criteria of ASTM E814 (UL1479) and ASTM E1966 (UL2079) as well as to the time-temperature requirements of ASTM E119 (UL263), LCI provides up to a 4-hour fire rating for typical service penetrations through concrete or wood floors, concrete or masonry walls, as well as gypsum board walls. SpecSeal® LCI Sealant meets Class A finish requirements for Flame Spread and Smoke Development when tested in accordance with ASTM E84 (UL723). SpecSeal® LCI Sealant is also acoustically tested, demonstrating excellent sound attenuation properties.



FBC™ System Compatible indicates that this product has been tested, and is monitored on an ongoing basis, to assure its chemical compatibility with FlowGuard Gold®, BlazeMaster® and Corzan® pipe and fittings. FBC, FlowGuard Gold, BlazeMaster and Corzan are licensed trademarks of The Lubrizol Corporation.



FILL, VOID OR CAVITY MATERIALS FOR USE IN JOINT SYSTEMS AND THROUGH-PENETRATION FIRESTOP SYSTEMS. SEE UL DIRECTORY OF PRODUCTS CERTIFIED FOR CANADA AND UL FIRE RESISTANCE DIRECTORY.

3L73



## **SPECIFICATIONS**

The firestopping sealant shall be a water-resistant, intumescent latex sealant. The sealant when exposed to high heat or flame shall exhibit a free expansion of up to 8 times its original volume. The firestopping sealant shall contain no water soluble nor hygroscopic ingredients and shall be acoustically tested. The sealant shall be UL Classified and/or FM approved and tested to the requirements of ASTM E814 (UL1479) and shall meet Class A finish requirements when tested in accordance with ASTM E84 (UL723).

#### SPECIFIED DIVISIONS

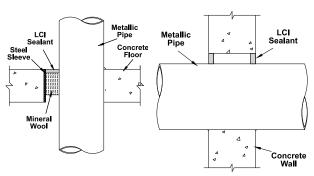
7 07840 Through-Penetration Firestopping

DIV. 13 13900 Special Construction Fire Suppression & Supervisory Systems

15250 DIV. 15 Mechanical Insulation - Fire Protection DIV. 16 16050 Basic Electrical Materials & Methods



# Fig 1: METALLIC PIPES - Concrete/Masonry Floors & Walls



#### UL System No. C-AJ-1353 F Rating: 3 Hr • T Rating: 0 Hr

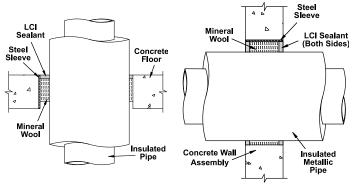
Steel or Iron Pipe: <12", Copper Pipe: <4" Annulus: 0" to 2" Sealant Depth: 1/4"

Forming Material: Nom 4 pcf mineral wool (2 1/4" Depth)

## UL System No. W-J-1098

F Rating: 2 Hr • T Rating: 1/4, 3/4 & 1 Hr Steel or Iron Pipe: <8", Copper Pipe: <4" Annulus: 0" to 2" Sealant Depth: 5/8"

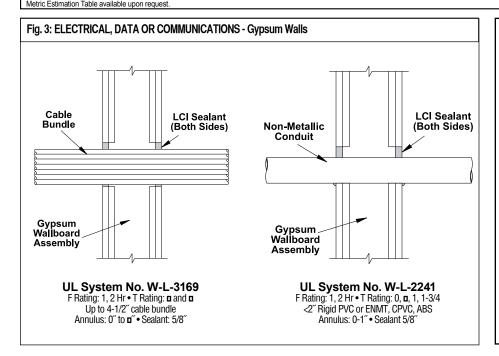
#### Fig 2: INSULATED METALLIC PIPES - Concrete/Masonry Floors & Walls



## UL System No. C-AJ-5138

F Rating: 2 Hr • T Rating: 3/4 or 1 Hr Steel or Iron Pipe: 6", Copper Pipe: 4" Pipe Covering: Max. 2" fiber glass or mineral wool pipe insulation. Annulus: 1/4" to 1-5/8" • Sealant: 1/2" Forming: Nom. 4 pcf mineral wool (3" depth)

Pipe Size	ze			Diameter of Opening (in.)										
		1.5	2.0	3.0	4.0	5.0	6.0	7.0	8.0	10	12	14	26	
Trade	Pipe													
Size	0.D.													_
0.5"	0.840	0.3	0.6	1.6	3.0	4.8	6.9	9.5	12.4	19.5	28.1	38.3	132.6	*Different Sealant I
1"	1.315	0.1	0.4	1.4	2.8	4.6	6.7	9.3	12.2	19.3	27.9	38.1	132.4	1/2" Multiply by
1.5"	1.900			1.1	2.4	4.2	6.4	8.9	11.9	18.9	27.6	37.8	132.0	5/8" Multiply by 2.5 1" Multiply by 4 - 1-1/4" Multiply by 5
2"	2.375			0.7	2.0	3.8	6.0	8.5	11.5	18.5	27.2	37.4	131.6	
2.5"	2.875			0.1	1.5	3.3	5.4	8.0	10.9	18.0	26.7	36.9	131.1	
3"	3.500				0.7	2.5	4.7	7.2	10.2	17.2	25.9	36.1	130.3	
3.5"	4.000					1.8	3.9	6.5	9.4	16.5	25.1	35.3	129.6	_
4"	4.500					0.8	3.0	5.6	8.5	15.6	24.2	34.4	128.7	
6"	6.625							1.1	4.0	11.1	19.7	29.9	124.2	_
8"	8.625									4.9	13.6	23.8	118.0	
10"	10.750										5.6	15.8	110.0	<u> </u>
12"	12.750											6.6	100.8	
24"	24.000												19.6	



#### **TABLE A: APPLICATIONS**

### **TESTED AND CLASSIFIED FOR FIRE RESISTANCE**

- Metallic Pipes including steel, iron, or copper pipe and tubing.
- Nonmetallic Pipes, Conduits & Tubing including PVC, CPVC, ABS, and PEX.
- **Electrical & Electronic Cabling including** service entrance, power distribution, computer, telephone, and television.
- Metal Ductwork including HVAC, bath and dryer vents.
- Insulated Pipes including heating, cooling, and condensation applications.
- Complete Wood Floor firestopping package for electrical, plumbing, HVAC, telephone, and television.



### INSTALLATION INSTRUCTIONS

GENERAL: Areas to be protected must be clean and free of oil, loose dirt, rust or scale. Installation temperatures must be between 35°F (2°C) and 100°F (38°C). Allow product to dry a minimum of 24 hours before exposure to moisture.

SYSTEM SELECTION: Selection of an appropriate firestop system design is critical to the fire protection process. Space limitations preclude highly detailed information pertaining to individual application systems. Please consult the Product & Application Guide as well as the UL® Fire Resistance Directory for additional information.

FORMING: Some installations may require forming as either an integral part of the system or as an option to facilitate installation. In systems where forming is required, mineral wool batts with a minimum nominal density of 4 PCF (64 kg/m³) are generally required. Cut forming material oversize to allow for tight packing. Position forming material to allow for the proper depth of fill material.

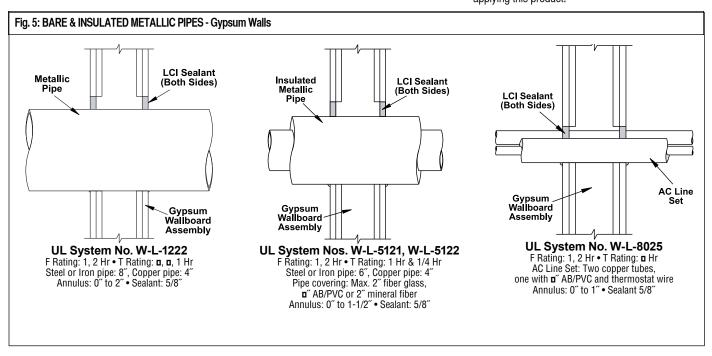
FILL MATERIAL: SpecSeal® LCI Sealant may be installed by caulking using a standard caulking gun or from bulk containers using a bulk loading caulk gun, or by manually troweling using a mason's trowel or putty knife. If the sealant tends to pull back from a surface, clean the surface with a damp rag or sponge and reapply. Work sealant into all areas exercising care to eliminate voids or seams. The surface of the sealant can be smoothed using a putty knife dipped in water. Adding water to the sealant itself is not recommended. Sealant (when dry) may be painted using most non-solvent based paints.

## Fig. 4: BARE & INSULATED METALLIC PIPES - Wood Floor Assemblies Insulated Metallic Metallic Pipe Sealant LCI Sealant ì CI Wood Floor Assembly LCI Wood Floor Sealant Sealant UL System No. F-C-1074 UL System No. F-C-5043 F Rating: 1 & 2 Hr • T Rating: **a**, **a** and 1 Hr Steel, Iron or Copper: 4" • Chase wall optional. F Rating: 1 & 2 Hr • T Rating: and 1 Hr Steel, Iron or Copper: 4' Pipe covering: 1" Fiber Glass, Mineral fiber or AB/PVC • Chase wall optional. Annulus: 0" to 1" • Sealant: 5/8" bottom, □" top Annulus: 0" to 1" • Sealant: 5/8" bottom, □" top.

In gypsum wallboard penetrations, apply a minimum cove bead of 1/4" (6 mm) at the interface of the penetrant with both exterior wall surfaces.

SMOKE SEALING: In some applications including firestop collars, SpecSeal® LCI Sealant is recommended as a smoke seal. It is suggested in these applications that the sealant be applied to both sides of walls. In floor applications, a sealing bead is suggested top and bottom.

LIMITATIONS: SpecSeal® LCI Sealant is waterbased and cures through the evaporation of water. Low temperatures as well as high humidity may retard drying. Non-porous or impermeable backing materials, plates, or coatings may retard the drying process. Do not paint or seal in any way that prevents contact with air until sealant has dried through completely. This product has been designed to be safe with plastics and has been used extensively and successfully with a variety of different types of plastic pipes, tubes, and plastic cable insulations. Variations in these materials however, make it impossible to guarantee compatibility. STI strongly recommends that the user consult with the manufacturer of the pipe, tubing, or cable in question regarding any known sensitivities or potential restrictions before applying this product.



### **MAINTENANCE**

No maintenance is normally required, however a periodic inspection of rated barriers is recommended to make sure that any new openings, modifications of previously installed firestops, or areas exhibiting physical damage, have been properly sealed or repaired. Subsequent sealing or repairs should be accomplished using SpecSeal® products per the original approved design.

RETROFIT: When adding or removing penetrants, care should be taken to minimize damage to the seal. Reseal using SpecSeal® products per the approved design. NOTE: New penetrants of a different nature than the original design may require a totally new firestop design or extensive modifications to the existing design. Reseal all openings as per the requirements of the modified design.

### **TECHNICAL SERVICE**

Specified Technologies Inc. provides toll free technical support to assist in product selection and appropriate installation design. UL Systems, Material Safety Data Sheets and other technical information is available through the Technical Library at <a href="https://www.stifirestop.com">www.stifirestop.com</a>.

#### PRECAUTIONARY INFORMATION

Consult Material Safety Data Sheet for additional information on the safe handling and disposal of this material.

## **AVAILABILITY**

SpecSeal® Series LCI Sealant is available from authorized STI distributors. Consult factory or website for the names and locations of the nearest sales representatives or distributors.

#### ORDERING INFORMATION

CAT. NO.	DESCRIPTION	
LCI300	Sealant 10.1 oz Tube	18.2 Cu In (300 ml)
LCI305	Sealant 5 Gal Pail	1,155 Cu In (19.0 Liters)
LCI320	Sealant 20 oz Sausage	36 Cu in. (592 ml)
LCl329	Sealant 29 oz Quart Tube	52 Cu in. (858 ml)

#### Additional SpecSeal Products...

#### Series SSS Sealant

The industry's most versatile sealant provides the firestopping solutions for a wide range of combustible and noncombustible applications. Water-based intumescent sealant expands up to 8X!

#### Intumescent Wrap Strips

Three grades of intumescent wrap strips provide an unmatched combination of flexibility, economy, and expansion (up to 30X). Systems for plastic pipes including FR Polypropylene up to 8" trade sizel

#### SSC & LCC Firestop Collars

Easy to install, economical protection for ABS and PVC pipes (both solid and foam core) as well as CPVC, PVDF, and FRPP. LCC Collars are available up to 4" and SSC Collars are available up to 6" trade size.

#### **Firestop Mortar**

Lightweight, versatile and economical! The best choice for large or complex installations.

#### **SSP Firestop Putty**

Available both in bar form and in pads, putty provides easy retrofit for through-penetrations and economical protection for electrical boxes.

#### Pensil® Silicones

Sealants and foam for through-penetrations and construction joints. Unexcelled aging characteristics and flexibility.

## **Elastomeric Joint Seals**

New economical products for sealing construction joints. Choose caulk or spray applied products tested to UI 2079.

IMPORTANT NOTICE: All statements, technical information, and recommendations contained herein are based upon testing believed to be reliable, but the accuracy and completeness thereof is not guaranteed.

## WARRANTY

Specified Technologies Inc. manufactures its goods in a manner to be free of defects. Should any defect occur in its goods (within one year), Specified Technologies Inc., upon prompt notification, will at its option, exchange or repair the goods or refund the purchase price.

#### LIMITATIONS AND EXCLUSIONS:

THIS WARRANTY IS IN LIEU OF ALL OTHER REPRESENTATIONS EXPRESSED OR IMPLIED (INCLUDING THE IMPLIED WARRANTIES OF MERCHANTABILITY OR FITNESS FOR USE) AND UNDER NO CIRCUMSTANCES SHALL SPECIFIED TECHNOLOGIES INC. BE RESPONSIBLE FOR ANY INCIDENTAL OR CONSEQUENTIAL PROPERTY DAMAGE OR LOSSES. PRIOR TO USE, THE USER SHALL DETERMINE THE SUITABILITY OF THE PRODUCT FOR ITS INTENDED USE, AND THE USER ASSUMES ALL RISKS AND LIABILITY FOR SUBSEQUENT USE. No statement or recommendation not contained herein shall have any force or effect unless in an agreement signed by officers of seller and manufacturer.

MADE IN THE USA - COPYRIGHT © 2011 SPECIFIED TECHNOLOGIES INC.



Specified Technologies Inc. • 210 Evans Way, Somerville, NJ 08876 USA • Phone: 800.992.1180 • Fax: 908.526.9623

